# **GACELA**Roller runners







# 1 GACELA

#### GACELA runner

#### Self-closing GACELA runner.

Length	White RAL 9001	Black RAL 9005	Ext. Loss	
250	760.025.803	760.025.825	59	
300	760.030.806	760.030.821	68	
350	760.035.802	760.035.824	77	
400	760.040.805	760.040.820	86	
450	760.045.801	760.045.823	95	
500	760.050.804	760.050.826	104	10
550	760.055.800	760.055.822	113	
600	760.060.803	760.060.825	122	
700*	760.070.802	760.070.824	140	
800*	760.080.801	760.080.823	158	

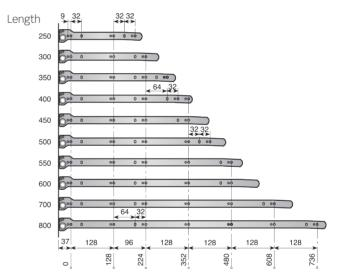
In these references, the 4 profiles are packed separately in boxes of 100 units. 700 and 800 lengths come in 4 boxes of 50 units.



#### GACELA runner: sets.

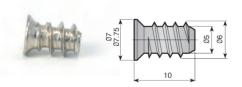
Length	White RAL 9001	Black RAL 9005	Ext. Loss	
250	760.125.800	760.125.822	59	
300	760.130.803	760.130.825	68	
350	760.135.806	760.135.821	77	30
400	760.140.802	760.140.824	86	
450	760.145.805	760.145.820	95	
500	760.150.801	760.150.823	104	

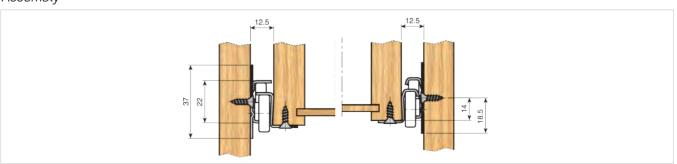
In these references, the 4 profiles are packed together in boxes of 30 sets. Minimum order: 300 sets.



#### Euro-screw.

	Ø7	Ø7.75	
Nickel-plated	952.810.062	953.610.066	5.000







# ■ GACELA adjustable runner

#### GACELA runner, pin fixing

Length	White RAL 9001	Black RAL 9005	Ext. Loss PS	Extension DC	
250	759.525.804	759.525.826	59	128	
300	759.530.800	759.530.822	68	160	
350	759.535.803	759.535.825	77	224	100
400	759.540.806	759.540.821	86	256	
450	759.545.802	759.545.824	95	288	
500	759.550.805	759.550.820	104	320	

In these references, the 4 profiles are packed separately in boxes of 100 units. A 10mm key is available for adjustments. Ref.: 700.500.102.

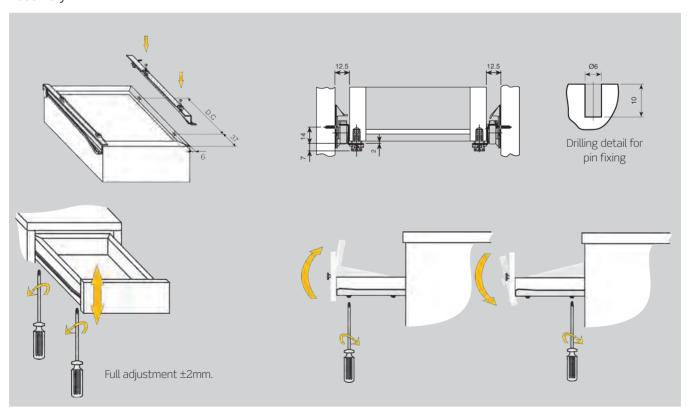


#### GACELA runner, screw-on fixing

Length	White RAL 9001	Black RAL 9005	Ext. Loss PS	Extension DC	
250	759.025.805	759.025.820	59	128	
300	759.030.801	759.030.823	68	160	
350	759.035.804	759.035.826	77	224	100
400	759.040.800	759.040.822	86	256	
450	759.045.803	759.045.825	95	288	
500	759.050.806	759.050.821	104	320	

In these references, the 4 profiles are packed separately in boxes of 100 units. A 10mm key is available for adjustments ref. 700.500.102.





#### ■ GACELA runner for dowel-fix drawer assembly

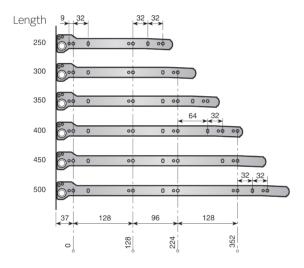
> CH.6 RUNNERS

#### GACELA runner for dowel-fix drawer assembly.

Length	White RAL 9001	Black RAL 9005	Ext. Loss	
250	760.725.803	760.725.825	59	
300	760.730.806	760.730.821	68	
350	760.735.802	760.735.824	77	100
400	760.740.805	760.740.820	86	
450	760.745.801	760.745.823	95	
500	760.750.804	760.750.826	104	

In these references, the 4 profiles are packed separately in boxes of 100 units.





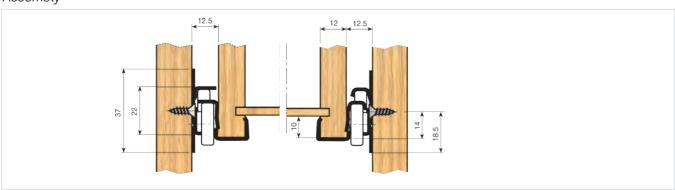
#### GACELA crimping tool.



This is a simple pneumatic tool which fixes the runner to the drawer between two clamps. The tool comes automatically with spring loaded hanging device for easy access.

Assembly: turn the drawer upside down and place the runner on the drawer side. Place the clamps of the tool over each set of clips and press the button.







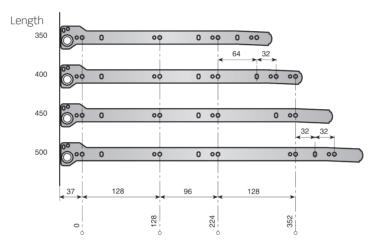
# GACELA quick assembly runners

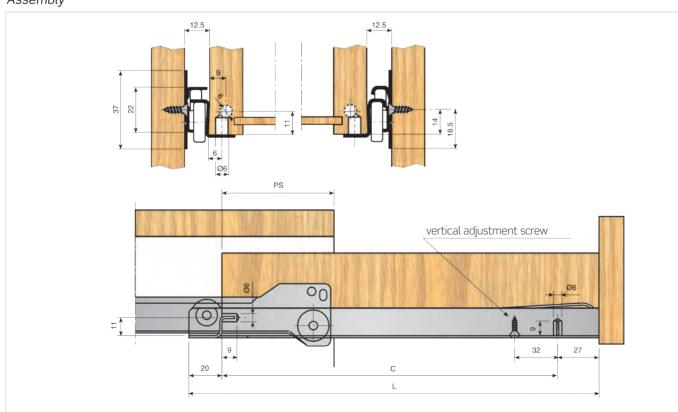
#### GACELA quick assembly runner.

Length	Drawer	White RAL 9001	С	Loss of extension PS	
350	330	760.235.803	303	77	
400	380	760.240.806	353	86	100
450	430	760.245.802	403	95	
500	480	760.250.805	453	104	

In these references, the 4 profiles are packed separately in boxes of 100 units.









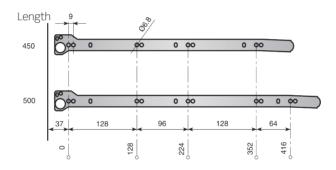
# ■ GACELA runners for drop-down front

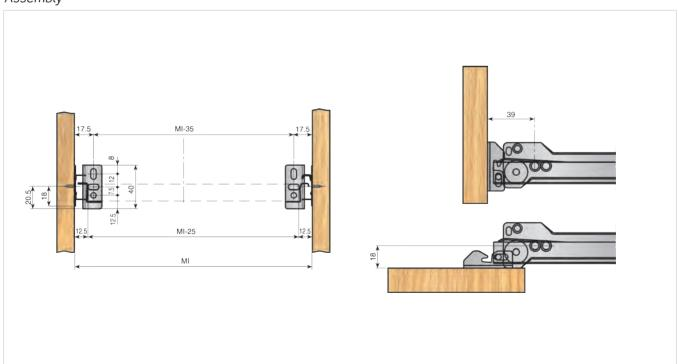
# GACELA with fitting for drop-down front.

Length	White RAL 9001	Extension loss PS	
450	759.745.803	95	100
500	759.750.806	104	

In these references, the 4 profiles are packed separately in boxes of 100 units.









# 2 GACELA-X

The GACELA-X can be used with the INDA matic system independently, to offer extra comfort.

#### GACELA-X runner: screw-fix assembly.

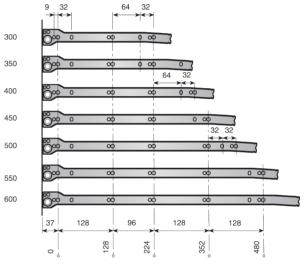
White RAL 9001	Black RAL 9005	Grey	
758.930.001	758.930.023	758.930.314	
758.935.004	758.935.026	758.935.310	
758.940.000	758.940.022	758.940.313	
758.945.003	758.945.025	758.945.316	25
758.950.006	758.950.021	758.950.312	23
758.955.002	758.955.024	758.955.315	
758.960.005	758.960.020	758.960.311	
	758.930.001 758.935.004 758.940.000 758.945.003 758.950.006 758.955.002	758.930.001 758.930.023 758.935.004 758.935.026 758.940.000 758.940.022 758.945.003 758.945.025 758.950.006 758.950.021 758.955.002 758.955.024	758.930.001 758.930.023 758.930.314 758.935.004 758.935.026 758.935.310 758.940.000 758.940.022 758.940.313 758.945.003 758.945.025 758.945.316 758.950.006 758.950.021 758.950.312 758.955.002 758.955.024 758.955.315

Each reference consists of 1 set.

# GACELA-X runner: clamp-on assembly.

	330.004			
300 758.8	30.004	758.830.026	758.830.310	
350 758.8	35.000	758.835.022	758.835.313	
400 758.8	340.003	758.840.025	758.840.316	
450 758.8	345.006	758.845.021	758.845.312	100
500 758.8	350.002	758.850.024	758.850.315	100
550 758.8	355.005	758.855.020	758.855.311	
600 758.8	360.001	758.860.023	758.860.314	

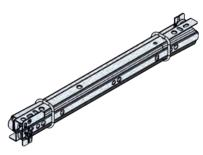
In these references, the 4 profiles are packed separately in boxes of 25 units.

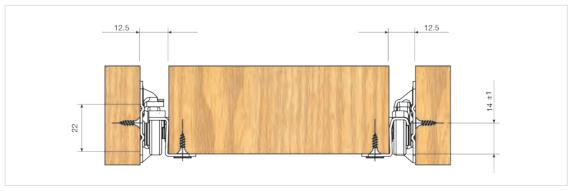


# Set of ${\tt GACELA-X}$ runner: screw-fix assembly.

White RAL 9001	Grey	
755.730.006	755.730.312	
755.735.002	755.735.315	
755.740.005	755.740.311	
755.745.001	755.745.314	25
755.750.004	755.750.310	25
755.755.000	755.755.313	
755.760.003	755.760.316	
	755.730.006 755.735.002 755.740.005 755.745.001 755.750.004 755.755.000	755.730.006 755.730.312 755.735.002 755.735.315 755.740.005 755.740.311 755.745.001 755.745.314 755.750.004 755.750.310 755.755.000 755.755.313

Each reference consists of 1 set.







# 3 INDAmatic SETS FOR GACELA

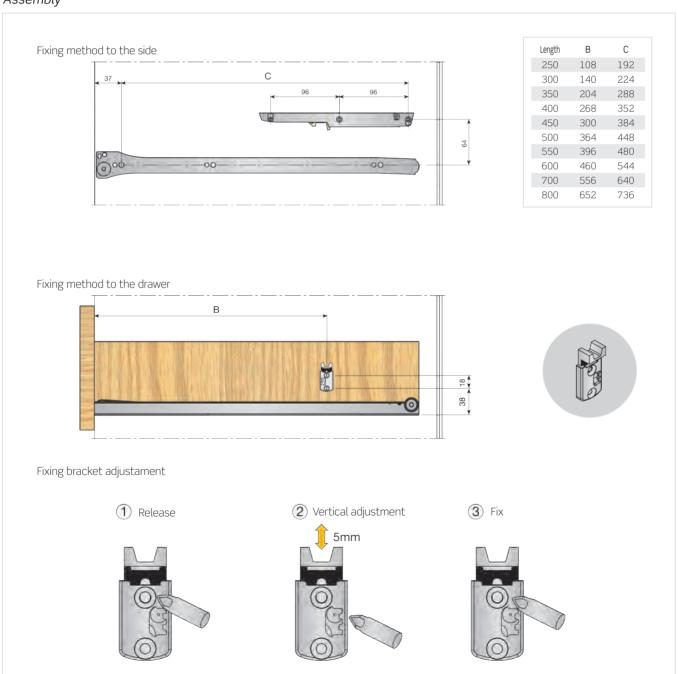
#### ■ UNIVERSAL INDAmatic SET FOR GACELA

# INDAmatic system + fixing bracket set for GACELA and GACELA-X.

Grey 197.980.101 50

Each reference consists of one soft-close device and one fixing bracket.







# ■ UNIVERSAL INDAmatic SET, QUICK ASSEMBLY

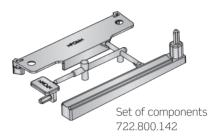
Indaux has developed a new universal INDAmatic system for wood drawers which can be used with any GACELA type runner. In this system the INDAmatic device is placed in a more advanced position, making the assembly faster and easier, without the need to previously measure and mark.



#### INDAmatic set for GACELA.

RAL 7043 722.820.140 20	
722.820.140 ZU	

Each reference consists of 20 soft-closing devices, 20 sets of components and assembly instructions.



#### Assembly



///

