# **MARC** Concealed runners for wooden drawers

Full program of concealed precision runners from INDAUX for wooden drawer wooden. With multiple options: INDAmatic gradual soft closing system and also IMPULSE reverse opening system incorporated into the runner.





# 1

MARC RUNNERS: SINGLE EXTENSION


# Gradual Soft-Closing. Pin mounting

Plastic roller-bearing. Pin or clip-mounting. 3mm height adjustment. Lengths from 250 to 500mm.

#### Single extension, gradual soft-closing. Pin mounting.

Drawer length	Reference	Extension loss	С	P
300	769.730.032	62	260	
350	769.735.035	62	310	
400	769.740.031	82	330	24
450	769.745.034	82	355	
500	769.750.030	104	395	

# -INDA-matic



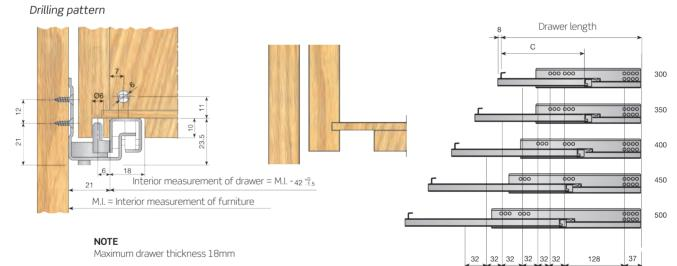
192 160 128

0

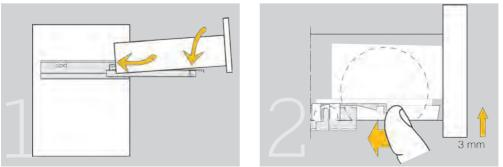
288 256

352

224



## Assembly & Adjustment



# Gradual Soft-Closing. Clip mounting

#### Single extension, clip-mounting. INDAmatic.

Drawer length	Reference	Extension loss	L	
300	769.530.031	62	0	
350	769.535.034	62	25	
400	769.540.030	82	40	24
450	769.545.033	82	65	
500	769.550.036	104	80	

#### Clip-on brackets

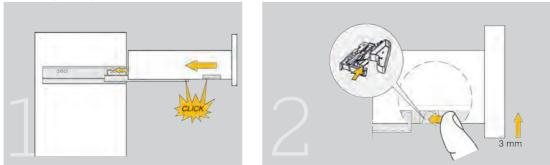
Set	Ø
731.250.100	100



-INDA-matic

Drilling pattern	
7	8 Drawer length
	350
<sup>18</sup> Interior measurement of drawer = M.I <sub>42</sub> <sup>10</sup> <sub>-1.5</sub> M.I. = Interior measurement of furniture	450
►	
$\overset{L}{\longleftarrow}\overset{45}{\longleftarrow}$	32 32 32 32 32 32 128 37
	352 288 224 192 192 192 192 192 192 192 192 192 192
NOTE Maximum drawer thickness 18mm	n

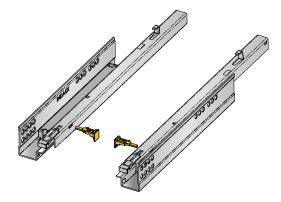
## Assembly & Adjustment



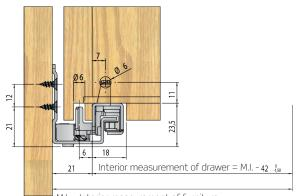
Self-Closing + IMPULSE reverse opening premounted. Clip mounting

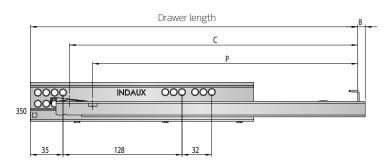
# Gradual Soft-Closing. Pin mounting

Single extension with pin and INDAmatic.					
Drawer length	Reference	Extension loss	Р	С	
350	769.235.036	72,5	260	285	24

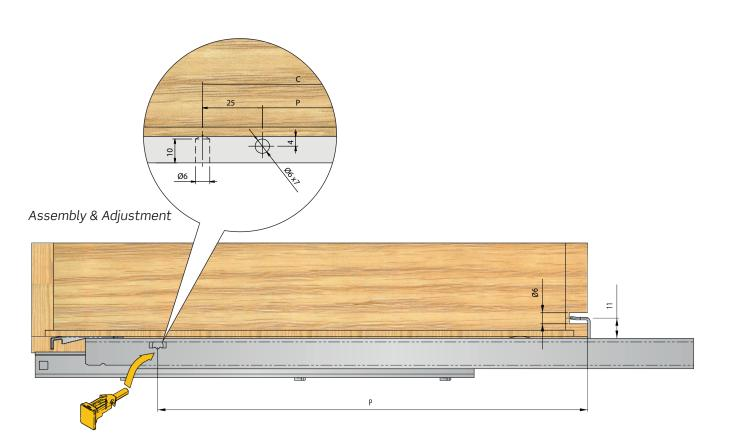


Pin	
	Ø
763.200.491	1000





M.I. = Interior measurement of furniture



# Self-Closing + IMPULSE reverse opening premounted. Clip mounting

S	Single extension, gravity self-closing. Clip-on mounting.				
	Drawer length	Reference	Extension loss	L	
	250	766.025.035	62	0	
	300	766.030.031	62	30	
	350	766.035.034	62	55	
	400	766.040.030	82	70	
	450	766.045.033	82	95	24
	500	766.050.036	104	110	

....

#### Clip-on brackets.

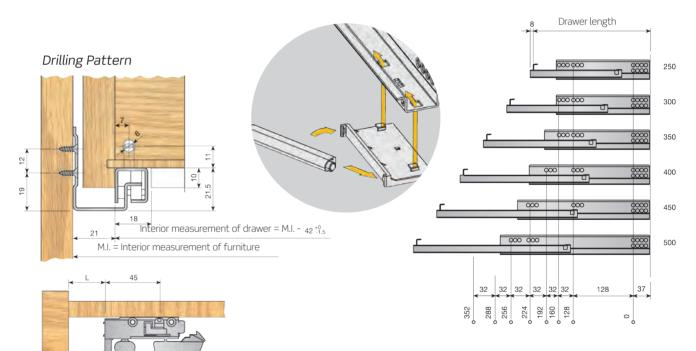
Set	
731.250.100	100



#### NOTE

> IMPULSE reverse opening push-latch delivered unassembled

> Maximum drawer thickness 18mm



#### Assembly & Adjustment

