# **TRASER-8**Concealed hangers

High weight resistance suspension hanger, concealed behind the back of the cabinet. 3-way adjustment. Screw-fix or dowel-fix versions.











#### ■ TRASER-8: Knock-in assembly



Knock-in assembly.

Zinc-plated	With active security	Standard	
Left-hand	627.115.031	627.100.036	100
Right-hand	627.215.035	627.200.033	100

Nominal capacity of 50 kgs. per hanger. EN 15939 on A setting. 2 fixing screws Ø4 x 25mm. as indicated.



Depth adjustment. Up to 10mm.



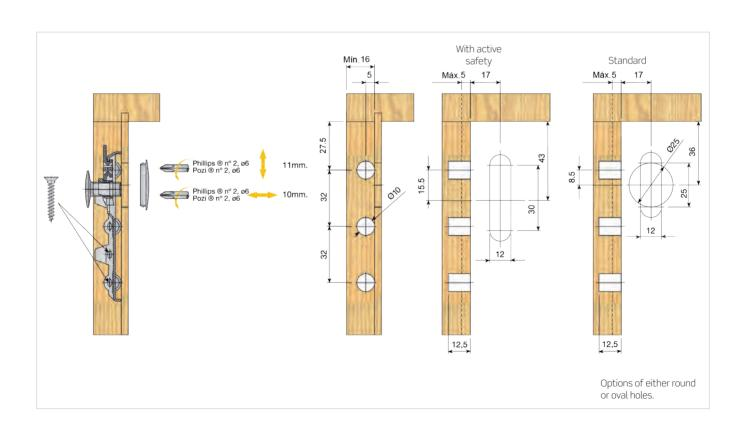
Height adjustment Up to 11mm.

## > TRASER-8 rapid active safety versión



> Assembly and Disassembly See end of chapter







#### ■ TRASER-8: Knock-in assembly with upper support

#### Knock-in assembly with upper support.

Zinc-plated	With active security	Standard	
Left-hand	627.315.032	627.300.030	100
Right-hand	627.415.036	627.400.034	100

Nominal capacity of 50 kgs. per hanger. EN 15939 on A setting. 3 fixing screws  $\emptyset$ 4 x 25mm. as indicated.



Depth adjustment. Up to 10mm.



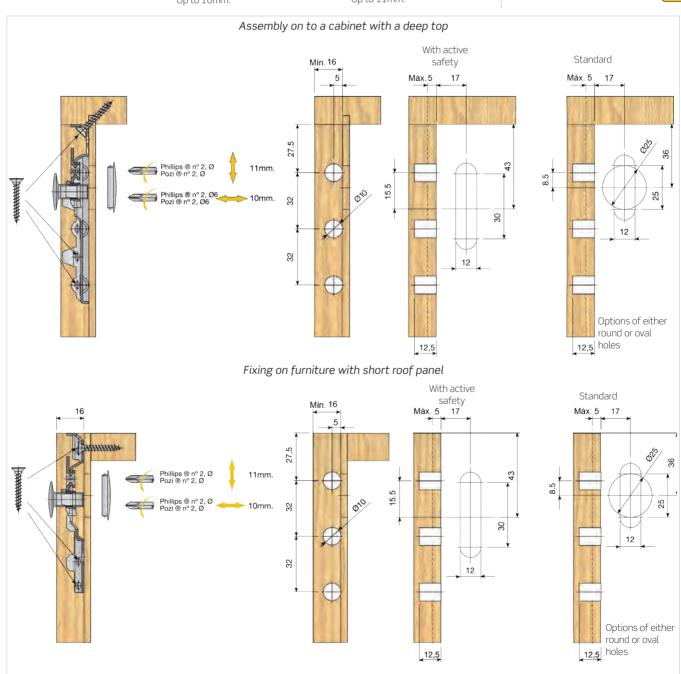
Height adjustment Up to 11mm.

#### > TRASER-8 knock-in active safety versión



> Assembly and Disassembly See end of chapter







### ■ TRASER-8: Screw-fixed assembly



#### Screw-fix.

Zinc-plated	With active security	Standard	
	627.015.034	627.000.032	100

Nominal capacity of 50 kgs. per hanger. EN 15939 on A setting. Fixing screws as indicated.



Depth adjustment. Up to 10mm.



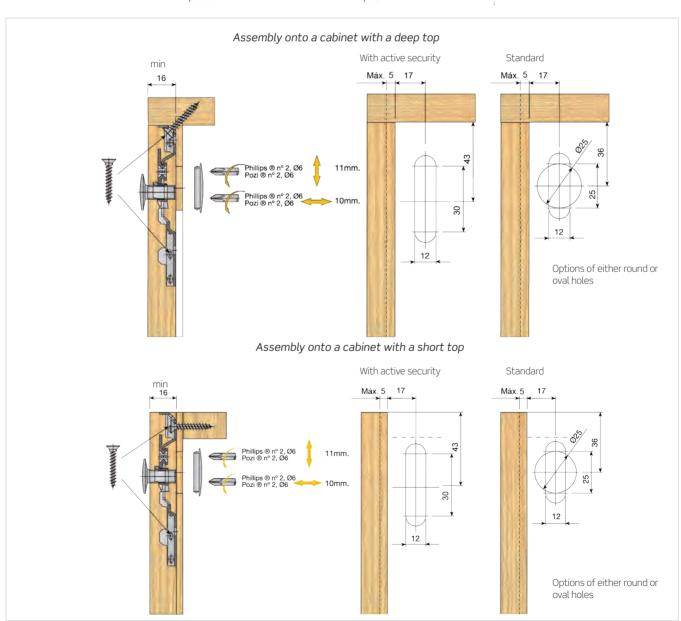
Height adjustment Up to 11mm.

## > TRASER-8 screw active safety versión



> Assembly and Disassembly See end of chapter







#### ■ TRASER-8: Sandard accessorioes

Traser single wall mounting plate.

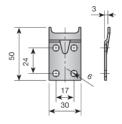
Zinc-plated 622.000.035 500



Bag of accessories.

630.100.100 250

250 bags per box. Each bag consists of 2 wall mounting plates,  $4 \times \emptyset 6 \times 30$ Plastic wall plugs and 4 x Ø4.5 X 35 screws.



Traser double wall mounting plate.

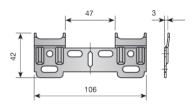
Zinc-plated 620.400.034 250



Bag of accessories

630.700.103 200

250 bags per box. Each bag consists of 2 wall mounting plates,  $4\times 0.6\times 3.0$  Plastic wall plugs and  $4\times 0.4.5\times 3.5$  screws.

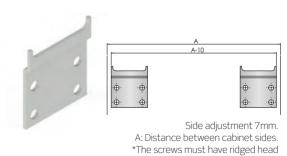


## ■ TRASER-8: Active safety accessorioes

(can also be used with the standard system)

Active safety wall mounting plate

622.050.030 100





#### Cover for hanger with active security.

White	RAL 9003	961.712.006	1.000

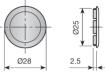




#### Cover cap for Ø25 hole.

White	RAL 9003	530.400.006	2.000
Gray	RAL 7040	530.400.312	2.000
Nickel-plated		530.400.065	1.000

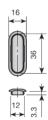




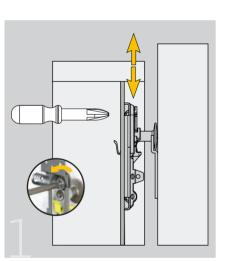
#### Cover cap for oval 12 hole.

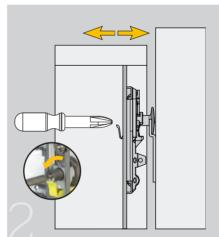
White	RAL 9003	961.412.001	1.000	
Nickel-plated		961.512.064	1.000	

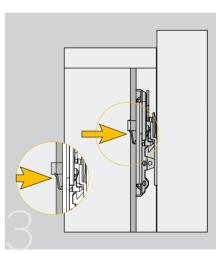




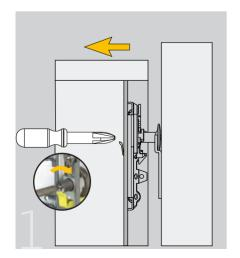
Assembly and Disassembly Traser 8 with active safety

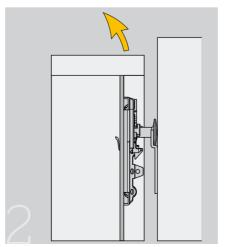






Assembly: First adjust height to the desired position, then adjust depth and push the active safety feature to engage it





Disassembly: Adjust the depth to the maximum to disengage the active safety feature and disassemble the furniture